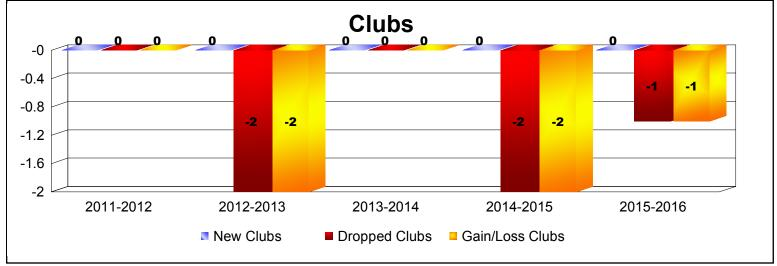
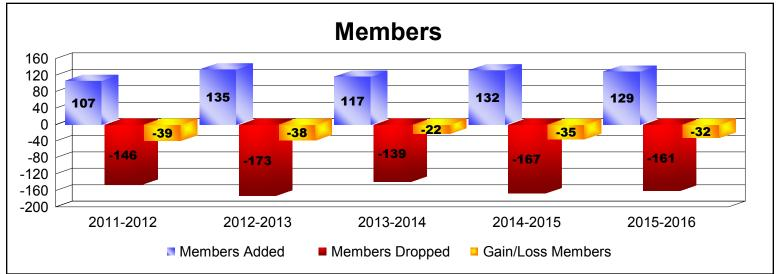
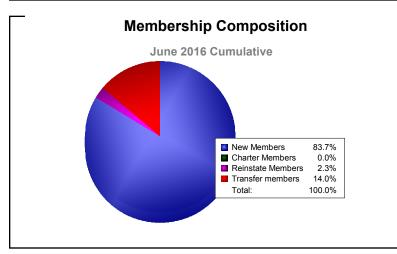
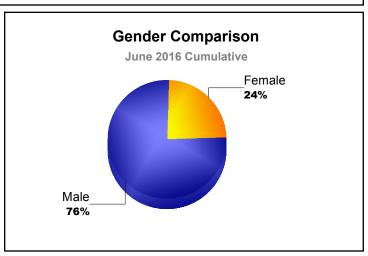
District 105SW As of June 2016 Cumulative

| Year | New Clubs | Dropped Clubs | Gain/ Loss Clubs | New Members | Charter Members | Reinstate Members | Transfer Members | Total Member Added | Total Members Dropped | Gain/ Loss Members |
|-----------|--------------|------------------|------------------------|----------------|--------------------|----------------------|---------------------|--------------------------|-----------------------------|--------------------------|
| 2011-2012 | 0 | 0 | 0 | 88 | 0 | 4 | 15 | 107 | -146 | -39 |
| 2012-2013 | 0 | -2 | -2 | 117 | 1 | 7 | 10 | 135 | -173 | -38 |
| 2013-2014 | 0 | 0 | 0 | 104 | 0 | 2 | 11 | 117 | -139 | -22 |
| 2014-2015 | 0 | -2 | -2 | 110 | 0 | 3 | 19 | 132 | -167 | -35 |
| 2015-2016 | 0 | -1 | -1 | 108 | 0 | 3 | 18 | 129 | -161 | -32 |
| Average | 0 | -1 | -1 | 105 | 0 | 4 | 15 | 124 | -157 | -33 |









MBR0065 Page 1 of 1 9/15/2016 10:42:25AM